





DESCRIPTION

Structure in solid poplar wood and multilayer pine wood with elastic webbing in the seats part.

Metal base with Dusk Bronze finishing.

Seat cushions with variable thickness high density expansive polyurethane foam and memory foam.

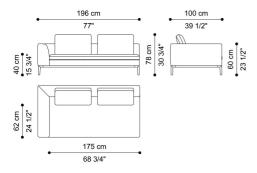
Back cushions in goose down with expansive polyurethane foam inserts. Upholstery in fabric or leather from the collection.

Removable lining.

DIMENSIONS

SECTIONAL SOFA LEFT MODULE

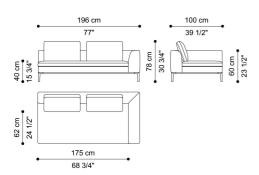
T.EASSA06C



L 196 D 100 H 78 CM

SECTIONAL SOFA RIGHT MODULE

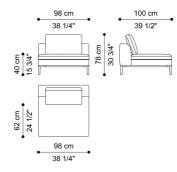
T.EASSA06D



L 196 D 100 H 78 CM

SECTIONAL SOFA CENTRAL MODULE

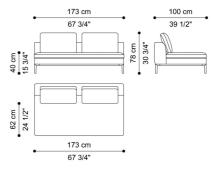
T.EASSA06G



L 98 D 100 H 78 CM

SECTIONAL SOFA **CENTRAL MODULE 2-SEATER**

T.EASSA06H

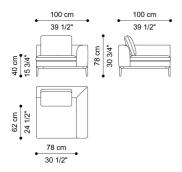


L 173 D 100 H 78 CM



SECTIONAL SOFA CORNER MODULE

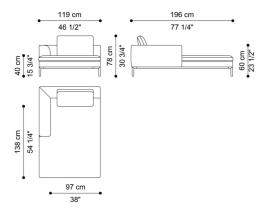
T.EASSA06J



L 100 D 100 H 78 CM

SECTIONAL SOFA CHAISE LONGUE WITH LEFT ARMREST

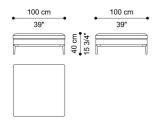
T.EASSA06M



L 119 D 196 H 78 CM

SECTIONAL SOFA POUF

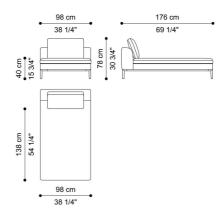
T.EASSA06P



L 100 D 100 H 40 CM

SECTIONAL SOFA CHAISE LONGUE

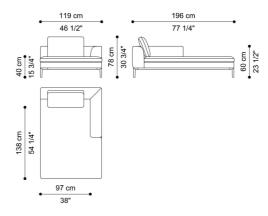
T.EASSA06L



L 98 D 176 H 78 CM

SECTIONAL SOFA CHIASE LONGUE WITH RIGHT ARMREST

T.EASSA06N



L 119 D 196 H 78 CM

SECTIONAL SOFA PIPED BOLSTER CUSHION

T.EASTX05A

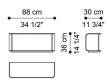


Ø 11 L 51 CM



SECTIONAL SOFA LOW TABLE

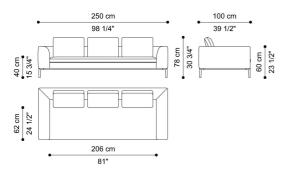
T.EASLT04O



L 88 D 30 H 36 CM

3-SEATER SOFA

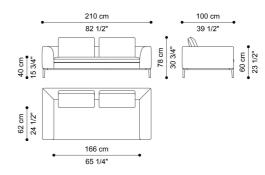
T.EASSA03A



L 250 D 100 H 78 CM

2-SEATER SOFA

T.EASSA02A



L 210 D 100 H 78 CM



_	_		\sim	 _	_
•			CI	 	-
J		u	_	"	ᆫ

METAL



Metal Dusk Bronze -Semi-Glossy

UPPER AND LOWER TOP

COATED FABRIC



Coated fabric Arnica

UPHOLSTERY

FABRIC / LEATHER

ACCESSORIES

DECORATIVE CUSHIONS